

## **Questions? Contact Us.**

### **Bakari White**

BWhite@jcbarprop.com p. 610-206-3319 c. 215-495-9756

## 213 E High Street

Pottstown, PA 19464

±2,405 SF Storefront Available For Lease

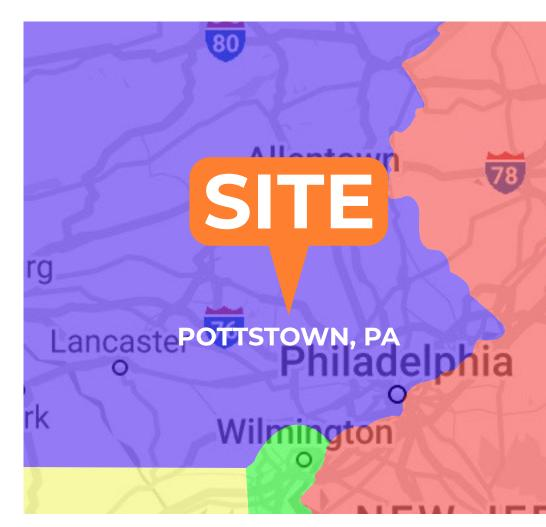
## Highlights

- Located in the heart of downtown Pottstown,
  PA on busy E High Street with 9,791 AADT
- Gard 12' high ceilings with new apartments above
  - · Close proximity to Montgomery County Community College
  - · ADA accessibility
  - Potential for ventilation in favor of quick service or fast casual concept

#### **JOIN THESE MAJOR LOCAL AREA RETAILERS**



| Demographic       | 1 Mile   | 3 Miles   | 5 Miles            |
|-------------------|----------|-----------|--------------------|
| Population        | 15,624   | 48,374    | 85,337             |
| Households        | 6,309    | 19,216    | 32,646             |
| Avg HH Income     | \$75,247 | \$106,358 | \$122,765          |
| Daytime Employees | 11,775   | 23,694    | 32,771             |
| Hartan A          | icktowii |           | Map data ©2023 God |



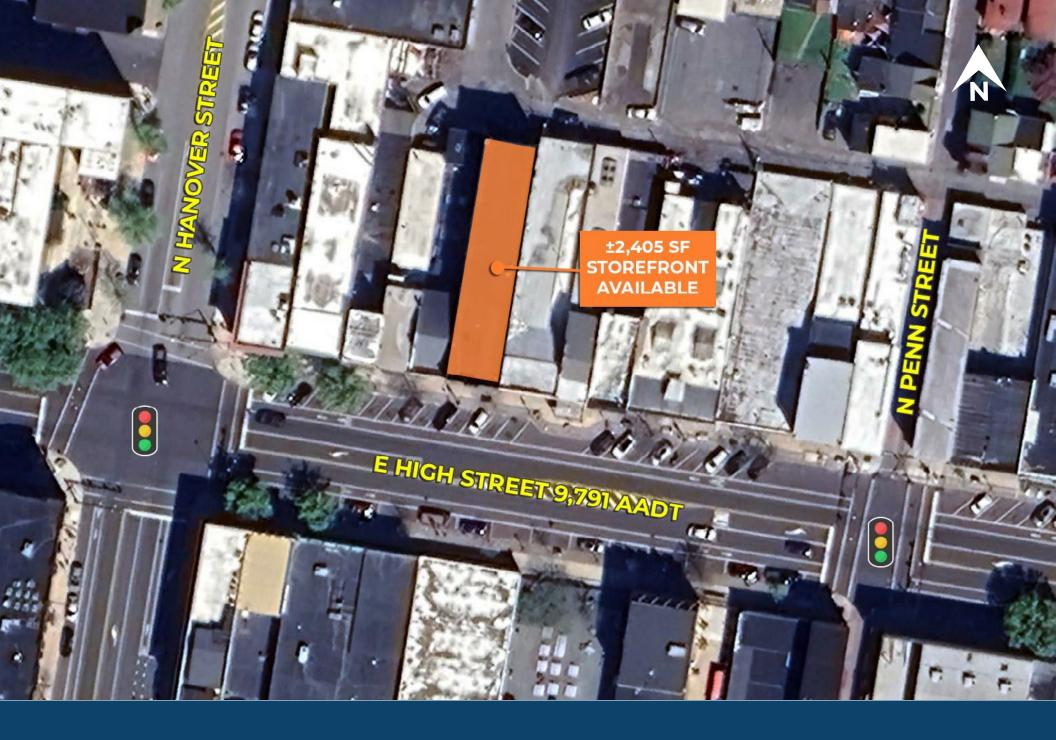
**Questions? Contact Us.** 

### **Bakari White**

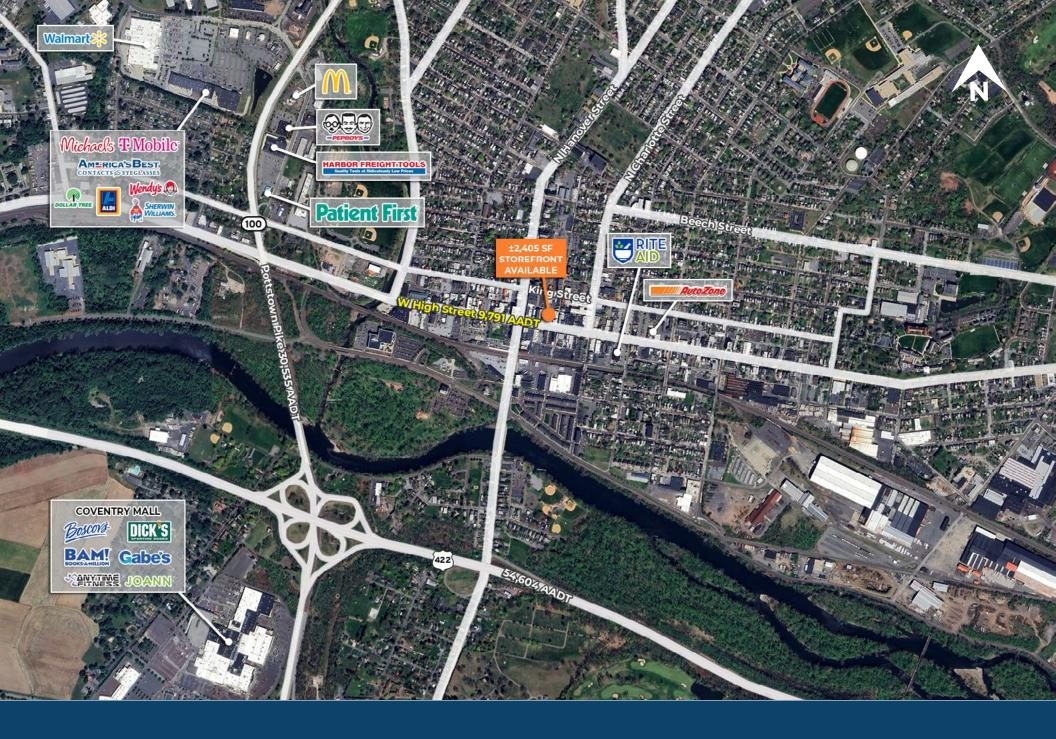
BWhite@jcbarprop.com p. 610-206-3319

c. 215-495-9756

**New Hanov** 



# **Zoom Aerial**



# **Local Aerial**



## **Market Aerial**